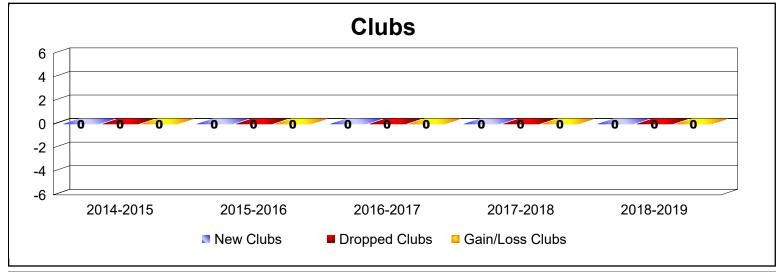
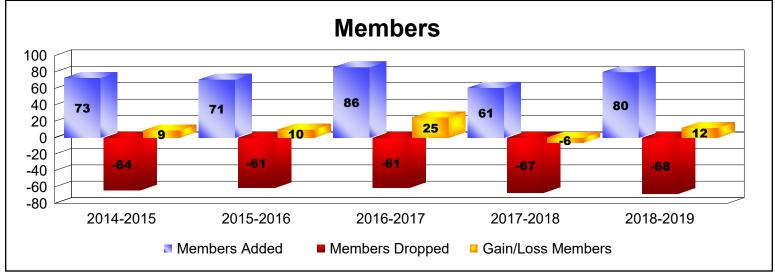
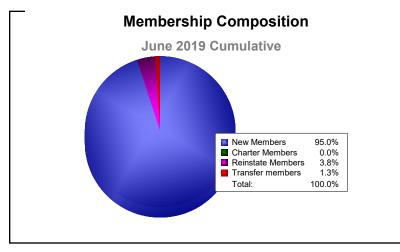
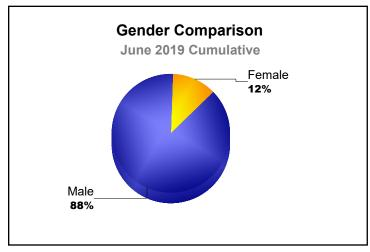
District 111BO As of June 2019 Cumulative

Year	New Clubs	Dropped Clubs	Gain/ Loss Clubs	New Members	Charter Members	Reinstate Members	Transfer Members	Total Member Added	Total Members Dropped	Gain/ Loss Members
2014-2015	0	0	0	67	0	2	4	73	-64	9
2015-2016	0	0	0	62	0	0	9	71	-61	10
2016-2017	0	0	0	81	0	0	5	86	-61	25
2017-2018	0	0	0	57	0	1	3	61	-67	-6
2018-2019	0	0	0	76	0	3	1	80	-68	12
Average	0	0	0	69	0	1	4	74	-64	10









MBR0065 Page 1 of 1 10/23/2019 1:29:21PM